**ZURN**®

# Model 975XL Reduced Pressure Principle Assembly

#### Application

Designed for installation on water lines to protect against both backsiphonage and backpressure of contaminated water into the potable water supply. Assembly shall provide protection where a potential health hazard exists.

#### **Standards Compliance**

- ASSE® Listed 1013
- IAPMO® Listed
- UL® Classified (less shut-off valves or with OS&Y valves
- C-UL® Classified
- CSA® Certified B64.4
- AWWA compliant C511
- Approved by the Foundation for Cross Connection Control and Hydraulic Research at the University of Southern California
- NYC MEA 425-89-M VOL 3

#### Materials

waterials	
Main valve body	Cast Bronze ASTM B 584
Access covers	Cast Bronze ASTM B 584
Fasteners	Stainless Steel, 300 Series
Elastomers	Silicone (FDA Approved)
	Buna Nitrile (FDA Approved)
Polymers	NoryI™, NSF Listed
Springs	Stainless Steel, 300 series

#### Features

Sizes: 3/4", 1", 1-1/4", 1-1/2", 2"	
Maximum working water pressure	175 PSI
Maximum working water temperature	180°F
Hydrostatic test pressure	350 PSI
End connections Threaded	ANSI B1.20.1

## Options

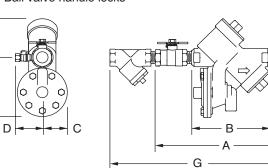
Sι	iffixes of	ca	n be combined)
		-	with full port QT ball valves (standard)
	L	-	less ball valves, male pipe thread
	U	-	with union ball valves
	MS	-	with integral relief valve monitor switch
	S	-	with bronze "Y" type strainer
	BMS	-	with battery operated monitor switch
	FDC	-	with fire hydrant connection; 2" only
	FT	-	with integral male 45° flare SAE test fitting
	TCU	-	with test cocks up
	V	-	with union swivel elbows (3/4" & 1")
	SE	-	with street elbows (3/4" & 1")
	PF	-	with Z-Bite <sup>™</sup> push fit connections* (1/2"-1" only)
	PR	-	with Z-Press™ press fit connections*

\*Fittings ship in box with valve and must be threaded into valve by hand on site.

### Accessories

- Air gap (Model AG)
- Repair kits
- Thermal expansion tank (Mdl. XT)
- Soft seated check valve (Model 40XL)
- Shock arrester (Model 1250XL)
- QT-SET Quick Test Fitting Set
- Ball valve handle locks

Relief Valve discharge port:						
3/4" - 1"	-	0.63 sq. in.				
1 1/4" - 2"	-	1.19 sq. in.				



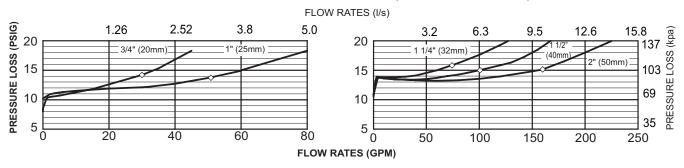
#### Dimensions & Weights (do not include pkg.)

		<b>~</b>				-											
		DIMENSIONS (approximate)															
MOE 975 SIZ	XL	A		В	C D		)	E		F		G		WITH BALL VALVES			
in.	mm	in.	mm	in.	mm	in.	mm	in.	mm	in.	mm	in.	mm	in.	mm	lbs.	kg
3/4	20	12	305	7 3/4	197	2 1/8	54	3	76	3 1/2	89	5	127	16 1/8	410	12	5.5
1	25	13	330	7 3/4	197	2 1/8	54	3	76	3 1/2	89	5	127	17 3/8	441	14	6.4
1 1/4	32	17	432	10 15/16	278	2 3/4	70	3 1/2	89	5	127	6 3/4	171	22 9/16	573	28	12.7
1 1/2	40	17 3/8	441	10 15/16	278	2 3/4	70	3 1/2	89	5	127	6 3/4	171	24 1/16	611	28	12.7
2	50	18 1/2	470	10 15/16	278	2 3/4	70	3 1/2	89	5	127	6 3/4	171	26 1/2	673	34	15.4

F

F

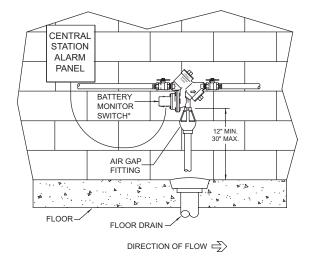
Rev. E Date: 12/19 Document No. BF-975XL Product No. Model 975XL MODEL 975XL 3/4", 1", 1 1/4", 1 1/2" & 2" (STANDARD & METRIC)



#### **Typical Installation**

Local codes shall govern installation requirements. To be installed in accordance with the manufacturers' instructions and the latest edition of the Uniform Plumbing Code. Unless otherwise specified, the assembly shall be mounted at a minimum of 12" (305mm) and a maximum of 30" (762mm) above adequate drains with sufficient side clearance for testing and maintenance. The installation shall be made so that no part of the unit can be submerged.

Capacity thru Schedule 40 Pipe								
Pipe size	5 ft/sec	7.5 ft/sec	10 ft/sec	15 ft/sec				
1/8"	1	1	2	3				
1/4"	2	2	3	5				
3/8"	3	4	6	9				
1/2"	5	7	9	14				
3/4"	8	12	17	25				
1"	13	20	27	40				
1 1/4"	23	35	47	70				
1 1/2"	32	48	63	95				
2"	52	78	105	167				



#### INDOOR INSTALLATION (Shown w/optional BMS)



AIR GAP

DRAIN

DIRECTION OF FLOW

12" MIN

The

30

PROTECTIVE

#### OUTDOOR INSTALLATION

#### Specifications

The Reduced Pressure Principle Backflow Preventer shall be shall be ASSE® Listed 1013, rated to 180°F, and supplied with full port ball valves. The main body and access covers shall be bronze (ASTM B 584), the seat ring and all internal polymers shall be NSF® Listed Noryl<sup>™</sup> and the seat disc elastomers shall be silicone. The first and second checks shall be accessible for maintenance without removing the relief valve or the entire device from the line. If installed indoors, the installation shall be supplied with an air gap adapter and integral monitor switch. The Reduced Pressure Principle Backflow Preventer shall be a ZURN WILKINS Model 975XL.

OPTIONAL

WATER METER